Societal Cost Impact Calculator

for

Social Enterprises in Vancouver that Provide Targeted Employment and Training

Bryn Sadownik, September 29, 2016

with Funding Support from:

Vancity

Vancity Make Good Money."

Community Foundation



van<mark>co</mark>uver foundation

Can we design a societal cost calculator?

• That....

- Relates existing empirical research to the activities that social enterprises are doing.
- Is based on what social enterprises are typically able to collect.
- Will be valuable in understanding relationships and connections between community level outcomes and activities



Challenges:

- Resources, time and expertise; methodological uncertainty.
- Methods out there assume fairly extensive collection of personal outcome data.

Opportunity:

- We actually already know a lot about impact.
- Wealth of empirical evidence and research about work and health and social outcomes, community indicators well developed, societal cost studies.



Relationships

Employment upon Release from Prison and Recidivism

Employment and the use of Health Services for Mental Health Issues


Health Inequities and Social Determinants of Health

- Potential years of life lost alcohol-related, medically treatable, drug induced and smoking-related
- New diagnoses of chronic and communicable disease (HIV, Hepatitis C, COPD).
- Hospital admission rates related to Trauma, Injury and Poisoning and the Toxic Effects of Drugs, the Circulatory system and the Respiratory System.



Direct Economic Impacts and Indirect and Induced Economic Effects

Unit Costs and Costing Methods



Costs of incarceration

Value of lost of property

Valuation of pain and suffering for victims of crime

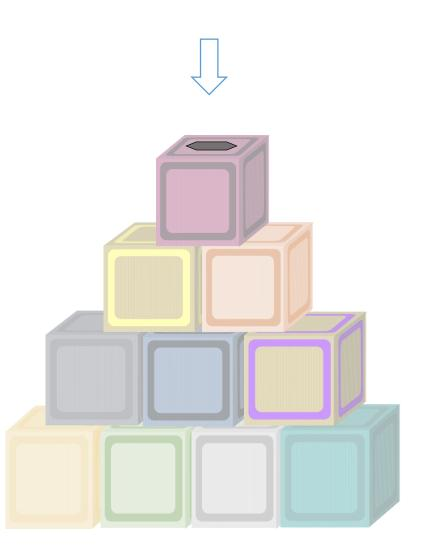
Valuation of pre-mature death and disabilities (DALY)

Direct health treatment costs

Personal Income generation and associated Tax, CPP, EI, WCB premium generation

Changes in the public costs of social supports (optional)

Inputs



of people engaged (targeted employment) # living with mental illness # that have been recently incarcerated Sales revenue Other income (grant income) **Annual earnings** Tax, CPP, EI, WCB deductions

ALSO: Can add in change in the use of Social Supports (optional)

Example

Calculation based on the inputs of two work integration social enterprises in Vancouver

CALCULATOR INPUTS

# of people engaged in 2014	87
Annual Sales Revenue	\$ 1.5 million

CALCULATOR OUTPUT

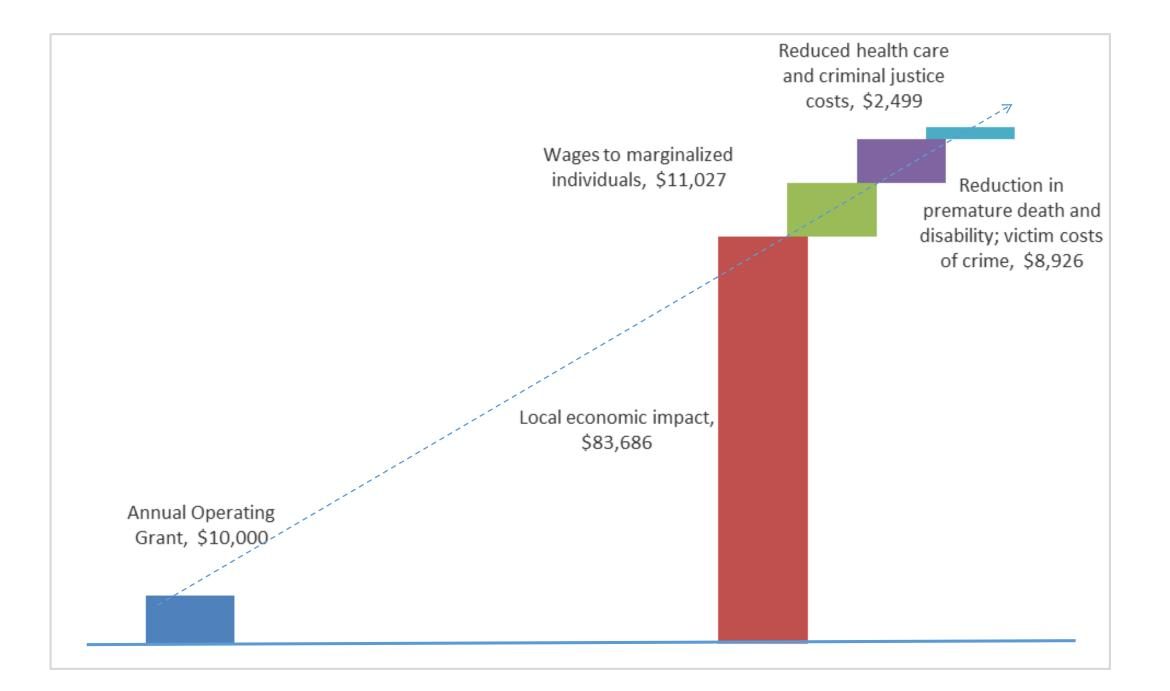
Summary	
Public (tangible)	\$ 837,219
Avoided costs of incarceration, policing and courts	\$ 20,491
Lower health care system costs	\$ 339,039
Contribution to Income tax, CPP, EI	\$ 477,689
Private (tangible)	\$ 12,047,216
Additional personal earnings (target employees)	\$ 1,586,433
Local economic activity	\$ 12,039,749
Avoided cost of property loss from crime	\$ 7,466
Private (intangible)	\$ 1,423,918
Reduction in crime-related pain and suffering	\$ 139,819
Reduction in premature death and disability	\$ 1,284,099
In addition, if these people continue to be successfully employed, they will provide:	
Lifetime earnings	\$ 8,399,670
Cumulative contribution to Income tax, CPP, EI	\$ 2,529,214



Social Purchasing

\$10,000 Renovation or Cleaning Contract with a Social Enterprise

> \$4,700 in Additional Social Value (above and beyond private benefits from service and local economic impact)



What would the results be for.....

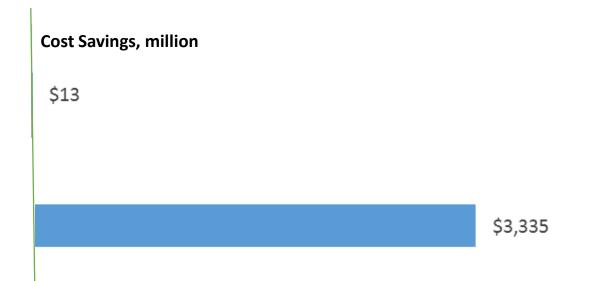
...all individuals who are marginalized currently engaged through employment/training/income opportunities in Vancouver?

...all the people who could benefit in Vancouver from social enterprise?

2 social enterprises 87 individuals; \$1.5 million sales

Full potential ESTIMATE

7500 individuals; \$380 million sales



This is a <u>really rough</u> estimate but is based on the number of clients who were not successful in the Employment Program of BC (according to a recent evaluation) but who potentially could be engaged by a social enterprise with stronger client supports.